844-<u>SKYRZACH</u>

61-36A

CAPABILITY

- 61' working height
- 36' horizontal reach
- 440 lbs lift capacity
- Multiple position swing-out outriggers

STANDARD FEATURES

- Wired remote control
- Outriggers control from remote
- Hydraulic basket rotator
- Movement alarm
- Extra long black rubber tracks
- Long travel outriggers
- AC power to basket
- Air-Water line to basket
- Proportional controls
- Hour meter
- Manual emergency descent system

MANY CONFIGURATIONS FOR YOUR NEEDS

- Honda gas + electric AC motor
- Hatz diesel + electric AC motor
- Honda propane + electric AC motor
- Tri-fuel; gas/propane/electric AC
- Lithium Ion battery + ultra fast charger
- Lithium Ion + gas engine + AC
- Lithium Ion + gas + propane + AC

PRODUCTIVITY

- Top mount lifting points for lifting
- Long travel outriggers; raise the tracks nearly 4 feet off the ground
- Variable outriggers pattern for adaptability
- High departure angle for climbing
- High speed operational boom
- Standard boom raising enabled while driving

• 360° turret rotation
• Easy access to components

Standard basket rotation

Short over-all lenght

standard boom

raising while driving

OPTIONS AND ACCESSORIES

- Emergency descent electric pump 12V
- Automatic self leveling for outriggers
- Radio remote control
- Non-marking soft rubber tracks
- Special painting
- Working lamp on basket
- One Man fiberglass basket
- Two Men fiberglass basket
- Outriggers "sinking" alarm
- Teflon pads kit (4) for stabilizers;
- Strobe light (beacon)
- Casters on basket
- Winter start package
- Hostile Kit

SAFETY

- Basket anti over-load redundant sensors
- Active envelope stability management system with redundant sensors
- Easy to read operational pilot lamps
- Wind safe up to 28Mph (45Kph)

Multiple position

long travel outriggers

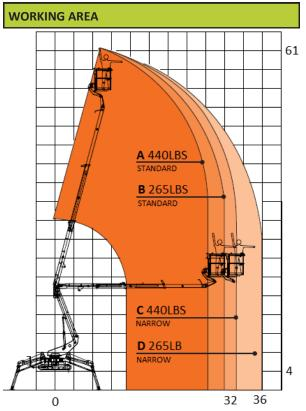
- Solid state simple electrical components
- Proportional hydraulic joystick controls for intuitive and precise boom movements
- Smooth and automatic basket leveling
- Harness anchor points

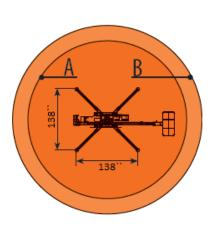
RELIABILITY

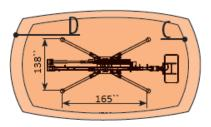
- High tensile steel boom Domex SSAB
- Standard high quality components like Sauer Danfoss, Telemecanique, Finder
- External power track for easier inspection and replacement of components
- External adjustable telescopic boom wear pads; no shimming required
- Greasable fittings in all pivot points
- High quality powder coat paint



61-36A



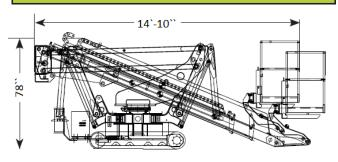




DIMENSIONS		
Working height		61'
Basket capacity at full height		440 lbs
Maximum horizontal side reach		
W	ith 265 lbs	35'- 10"
W	ith 440lbs	31'- 2"
Minimum length		
wit	thout basket	14'- 10"
tra	avel position	16'- 2"
Minimum width		34.5"
Basket dimensions (L x W x H)		
A	luminum	55" x 28"
Or	ne man fiber	30" x 28"
Tv	vo men fiber	44" x 28"
Turret rotation		360 degrees
Max slope travel ability		17 Deg or 32%
Outriggers footprint		
	Standard	11'-6" X 11'-6"
	Narrow	8'-3" X 14'-7"

SIDE VIEW

• Total weight diesel



6 173 lbs

TOP VIEW

